HOME CONNECTION

LITERACY

- Join Mrs. Mulaahy as she introduces this week's sight words and this week's mentor text: <u>Literacy</u>.
- Sing along to this week's sight words that, she, on: <u>The THAT Song</u>, <u>The SHE Song</u>, <u>The ON Song</u>. Rainbow write each sight word 5 times in different colored crayons or markers after listening to each sight word song. Submit photo.
- Listen to the book: <u>Chickens Aren't the Only Ones by Ruth Heller</u>. Refer to the reading strategy SCHEMA on page 3 and the illustrating & drawing lesson on page 4. A good sentence starter is: A ______ lays eggs. Or your student may come up with their own sentence(s). CHALLENGE OPTION: Label your illustration. Submit photo.
- Get up and move with <u>C-V-C Words</u>.
- See page 5 for a C-V-C word activity. Print the lesson page or use your journal. You can check your work by looking at page 6.
- OPTIONAL FINE MOTOR EXTENSION: Pour a cup of flour, sugar, or salt in a baking sheet and write your sight words or practice writing c-v-c words.

MATH

- This week we are beginning Chapter 6 in Go Math. Join Mrs. Faber as she
 introduces subtraction and today's Go Math activities: <u>Subtraction</u>. Please
 complete pg. 311-314 in your Chapter 6 Go Math book which can be found in
 your supply bag.
- Listen to <u>Subtract with a Pirate</u>. Use small objects to follow along with the subtraction problems in the story song!

iREADY

• Complete 20 minutes of iReady MATH lessons.

SCIENCE & SS

Listen to <u>Shape Book</u> After listening to the book take a blank piece of paper, fold it in half, and trace a line down the fold. On one side of your paper write 2-D and on the other side write 3-D. Search around your home for something that is a 2-D shape and something that is a 3-D shape. Draw a picture and label it. Please see pg. 7 for an example of how to set up your paper. Submit photo.


RELIGION

- Begin your lesson by singing 1, 2, 3 Jesus Is Alive
- Watch and listen to <u>The Easter Story</u>.
- Read the prayer below along with Mrs. Mulcahy by clicking <u>Prayer</u>.
- Think of a time that you prayed to Jesus to ask for forgiveness. Share with someone how your heart felt after you asked for forgiveness.
- End your religion lesson by singing and dancing to <u>L, O, V, E, LOVE</u>.

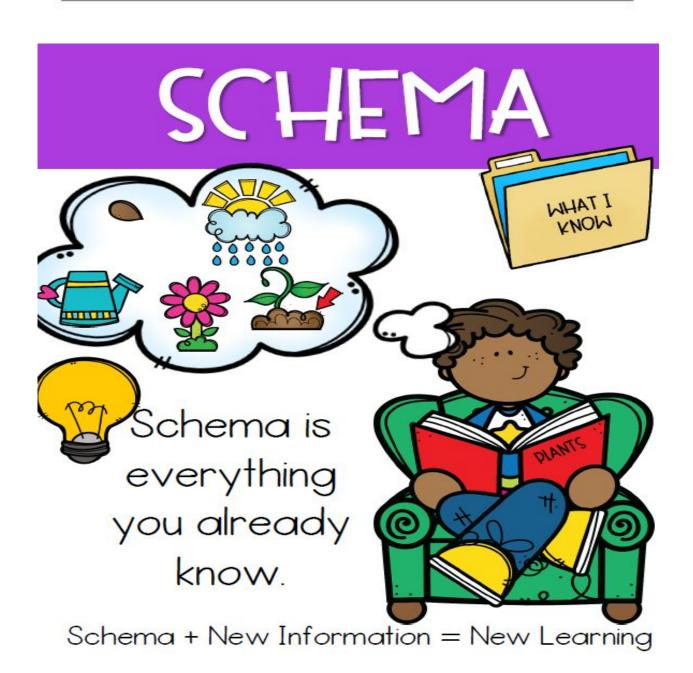
Dear Jesus,

Thank you so much for your amazing love! We know that You love us no matter what we do, and that You forgive us anytime we ask. Thank you for taking our punishment for us so that we could be God's friends. We are so grateful that You are alive and that we know that You are always with us! We love You,

Amen




Chickens Aren't the Only Ones



Chickens Aren't The only ones Name: Draw and write about what you already know about animals that lay eggs.

C-V-C WORDS

Read the picture word. Identify the three sounds that you hear. Write the word that you sounded out using lower case letters.



C-V-C Word Answer Key



EXAMPLE OF 2D/3D SORTING

2-D

draw your 2D shape here and add a label

3-D

draw your 3D shape here and add a label

BORED? Try one of these!

